











Model Number

GLV18-55/25/102/115

Retroreflective sensor with 2 m fixed cable

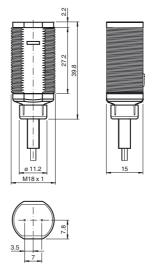
Features

- Efficient Line in a short M18 plastic housing for standard applications
- · Very high detection range
- 4 LEDs indicator for 360° visibility
- Optimized potentiometer design for a clear control button layout in the application
- Version with front optical face
- DC voltage version

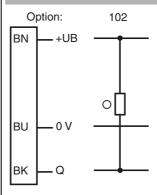
Product information

The GLV/GLK18 series sensors help improve the efficiency of machines and systems. The design of the M18 plastic housing, the connection technology, and sensor properties are highly standardized. Concentrating on the key sensor requirements has produced a robust and reliable product series for DC and AC/DC voltage systems without any overengineering. The mounting set included in the scope of delivery and the optimized potentiometer design ensure fast assembly and easy configuration.

Dimensions

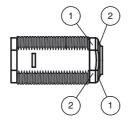


Electrical connection



- O = Light on
- = Dark on

Indicators/operating means





1	Operating display	green
2	Signal display	yellow
4	Emitter	
5	Receiver	



Technical data General specifications Effective detection range 0 ... 4 m Reflector distance 0.05 ... 4 m Threshold detection range 5.5 m reflector C110-2 Reference target Light source LED Light type modulated visible red light, 640 nm Diameter of the light spot approx. 200 mm at 5.5 m approx. 2 Angle of divergence Optical face frontal 30000 Lux Ambient light limit Functional safety related parameters 920 a $MTTF_d$ Mission Time (T_M) 20 a Diagnostic Coverage (DC) Indicators/operating means Operating display LED green, statically lit Power on Function display LED yellow: lights up when receiving the light beam; flashes when falling short of the stability control; OFF when light beam **Electrical specifications** Operating voltage U_B 10 ... 30 V DC < 20 mA No-load supply current In Output Switching type liaht on Signal output 1 NPN, short-circuit protected open collector Switching voltage max. 30 V DC Switching current max. 100 mA ≤ 1.5 V DC Voltage drop U_{d} Switching frequency 500 Hz Response time ≤ 1 ms **Ambient conditions** -25 ... 60 °C (-13 ... 140 °F) Ambient temperature -40 ... 70 °C (-40 ... 158 °F) Storage temperature Mechanical specifications Protection degree **IP67** Connection 2 m fixed cable Material Housing PC PMMA Optical face Cable PVC Mass approx. 75 g Compliance with standards and directi-Standard conformity Product standard EN 60947-5-2:2007 IEC 60947-5-2:2007 Approvals and certificates Protection class II, rated insulation voltage \leq 250 V AC with pollution degree 1-2 according to IEC 60664-1 cULus Listed, Class 2 Power Source **UL** approval CCC approval Products with a maximum operating voltage of ≤36 V do not bear a CCC marking because they do not require approval.

Accessories

CPZ18B03

Mounting Bracket with swivel nut

BF 18

Mounting flange, 18 mm

BF 18-F

Mounting flange with dead stop, 18 mm

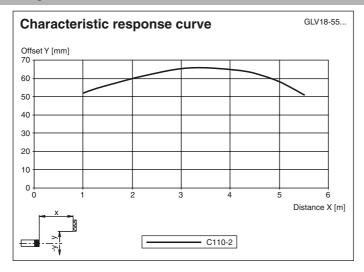
BF 5-30

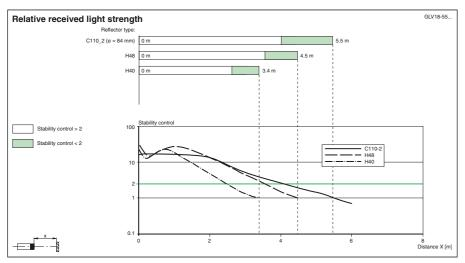
Universal mounting bracket for cylindrical sensors with a diameter of 5 ... 30 mm

Other suitable accessories can be found at www.pepperl-fuchs.com

Copyright Pepperl+Fuchs
76-4411 Singapore: +65 6779 9091
ths.com fa-info@sg.pepperl-fuchs.com

Curves/Diagrams





Pepperl+Fuchs Group www.pepperl-fuchs.com 3